






RELAXED TOURING WHEREVER YOU WANT TO GO

Our Cruiser model range stands for comfort, flexibility and a pleasant driving experience. The spacious motorhome sleeps up to four people. Two layout options permit you to choose between the larger Cruiser T version with a separate washroom, or the compact version with a Vario washroom. The model "Cruiser V" is a particularly narrow and agile design and therefore ideal for active holidaymakers.

We at LMC have been developing caravan, motorhome and camper van models for the past 65 years, and continue to embrace new trends. We consistently optimise our product portfolio and develop new models for your dream holiday. We design our ranges in a highly focused way, pay attention to the smallest detail and are passionately committed to our work. Discover our classic motorhome range: the LMC Cruiser!



COMFORTABLE INTERIOR FURNISHINGS COUPLED WITH CLEVER IDEAS

The Cruiser's cosy interior comes in a sophisticated beech look with white unit fronts. The indirect lighting above the overhead lockers creates a pleasantly warm and cosy ambience. The L-shaped dinette in the front area easily converts into another sleeping berth. The comfortable fixed beds at the end perfect the well-balanced layout.

We at LMC want you to feel at home on the road. We therefore make every effort to provide you with a high-quality and safe companion, because your holiday memories should be wonderful only.





UNWINDING TOGETHER

ON TOUR


The Cruiser is a reliable companion on activity-filled holiday trips as well as during the quieter times of your time out, with an interior climate that is always comfortable. The backrests are also designed for winter travel and ensure optimum air circulation even on colder days.

Thanks to an electric three-burner hob with a glass cover, generous storage space, a 1401 refrigerator and plenty of prep space, our Cruiser range offers everything travelling gourmets are looking for. The generous number of kitchen units and the well thought out organiser system inside the softclose drawers, everything is always reliably on hand inside the Cruiser before you comfortably sit down to eat.



A PLACE WHERE DREAMS COME TRUE







INTERIOR HIGHLIGHTS

- The large 140 I smart tower refrigerator offers plenty of space for storing fresh food.
- Whether used as a single bed or extended to create a larger sleeping space the cold foam mattresses ensure that you get a good night's sleep and are ready for the next day's adventures.
- Indirect lighting above the overhead lockers creates a warm and cosy atmosphere.

- The spacious washroom with a separate toilet and shower area provides a high level of comfort with plenty of room to move.
- Fold-out laundry rails in the toilet area or in the shower provide a place for drying wet clothes.
- The lighting fitted inside the wardrobe makes getting dressed easy.
- The mid-vehicle dinette instantly converts into an additional berth, if needed.
- Numerous storage solutions, like a compartment underneath the floor and the storage space below the bench seat, ensure that you'll never be short of storage space.







Everything on board: The practical swivel toilet is the best example for the efficient use of the washroom space. It meets the comfort expectations of even the most discerning holiday-makers. Plenty of light, various shelves and a large mirror make the space look larger.



SMART AND WELL THOUGHT OUT DESIGN







CLEVER SOLUTIONS

- Practical charging options where they're needed most: with the flexible USB sockets for the lighting rails in the dinette.
- 2. Items in the open shelves in the sleeping area are kept safe and secure by fixed bungees.
- **3**. Effortlessly create two additional sleeping berths with the optional pop-top roof.
- Convenient cooking enjoyment thanks to the three-burner hob with electric spark ignition and a glass cover.
- Smaller items you'd like always on hand can be stored in the dinette side pocket.
- The storage compartment underneath the bench seat offers enough room for your travelling equipment.



TAKES YOU ON TOUR: THE LMC CRUISER





EXTERIOR HIGHLIGHTS

- 1. GRP front, roof and rear
- 2. Low body height (Cruiser T)
- 3. Habitation door width 70 cm, with window and central locking system (Cruiser T)
- 4. Optional pop-up roof for two additional sleeping berths

FEATURES

- 5. Rear view camera integrated into the roof spoiler
- 6. Particularly slim and agile thanks to an overall height of approx. 2.69 m and a width of 2.22 m (Cruiser V)
- 7. Generously-sized rear garage door on the passenger side
- 8. Low coupe-style entrance

UPHOLSTERY




























V 646 G

Total length cm	676
Total width cm	222
Sleeping berths	2 - 5



T 662 G





T 732 G

Total length cm	755
Total width cm	232
Sleeping berths	2 - 5



STANDARD EQUIPMENT AND PACKAGES

CHASSIS, LOAD AND ENGINE

- Radiator cowling
- Diesel tank 75 ltr.
- Eco Pack Start & Stop function from 103 kw/ 140 PS ⁴⁾
- Passenger airbag
- Traction+
- Fiat Ducato 35 low frame
- ASR + ESP incl. Hillholder
- Central locking Fiat
- Electrically adjustable windows
- Driver airbag
- Diesel particulate filter
- Cruise Control
- Air conditioning manual
- Car Computer
- ABS + ESP
- Daytime running light LED
- Side mirrow extended
- Bumper paintet in body color
- Ad Blue tank 19 ltr.
- Tyres 16"
- Fold-roll-system drivers cab
- Power steering

Anti-Theft device

- Headlights with black frame
- 6 speed manual transmission
- Emission standards / -class S4 (EURO 6d-
- TEMP)
- Wheel covers
- Wheel house isolation
- Loading booster ■ Headlights halogen
 - Winter backrest / ventilated furniture

ENGINE VARIATION

■ Fiat 2,2 Multi-Jez- 88kw (120PS) - EURO6

■ Lane widening 198 cm instead of 179 cm

VEHICLE EQUIPMENT & COCKPIT

- Captain-Chair incl. 2 armrests
- Height-adjustable steering wheel
- Comfort steeble cap covers
- Fix & Go Kit
- Height-adjustable driver and passenger seat (Fiat)
- Seat base cover drivers cab
- Rotable driver and passenger seat
- Cup Holder

CABINE EXTERIOR

- Sun awning 9200 4,00 x 3,00 m (layoutdependent)
- Sun awning 9200 4,50 x 3,00 m (layoutdependent)
- Cabin door with windows and central locking 58 cm (layout-dependent)
- Rear garage door, passenger side
- Skyroof cab
- Windows fitted with multifunctions rollos
- Third brake light
- Lowered chassis extension for increased payload of 250 kg
- Awning light on body door
- Cabin door with windows and central locking 70 cm (layout-dependent)
- Transparent roof hatche with combi-blinds and integrated lights
- Preparation SAT , climate, solar including roof enhancement
- Rear garage door, driver side

CABINE INTERIOR

- Floor storage
- Width entry step
- Three-point belts for seating group
- Cold foam matresses for fixed beds
- Lighting in wardrobe
- Headrests in middle seat group
- Smoke alarm
- Lashing rails with eyelets in rear garage
- construction
- Flv-screen door
- Ceiling lights (dimmable)

KITCHEN

- Three burner stove with electric stroke ignition for each individual and glass cover
- Drawers with softclose
- Storage system in kitchen drawer
- Fridge 140 ltr. Smarttower (layoutdependent)
- Fridge 110 ltr. (layout-dependent)
- Three burner stove with electric stroke ignition for each individual and glass cover with sink

HEATING

■ Heating warm air combi 6 with panel CP plus

LLT

■ 12-years-tightness-warranty

■ Fibreglass-material floor

■ Roof and front / rear section in GRP

■ Under floor with XPS-foam and PU-struts

■ High-performance insulation core

■ 12 V heater fan

WATER SUPPLY

- Wooden shower inlay
- Two-room sanitary area / separated toilet and shower area (layout-dependent)
- Centralized supply and disposal unit
- 10 ltr. warm water boiler integrated into heating system
- Toilet room with separate shower cabin or shower facility with shower door (layoutdependent)
- Waste water tank 95 ltr.
- Fresh- and wastewater tank, insulated and heated
- Fresh water tank with filler pipe 100 ltr.
- Warm water mixer tap
- Foldable laundry rod (shower / toilete room)
- Cassette toilet

GAS/ELECTRICITY SUPPLY

- 230 V electrical socket with RCD and charger
- USB sockets 1x bed 2x entrance 2x livingroom
- USB ports (2x flexible)
- 12 V power supply
- iNet Box (app control)
- Gas system 30 mbar ■ Gas bottle box (for 2 x 11 kg)
- LED interior lighting
- Reading lights
- Multifunctional panel
- Separate supply battery 95 Ah Service door (acces to the gas box)
- Power input sidewall
- Indirect lighting

MULTIMEDIA

- Radio preparation with speakers and antenna (DAB)
- Flat-screen TV ready for 2nd TV incl. bracket for flat screen
- Rear view camera with cabel and without monitor

HOT-AIR HEATING WINTER PACKAGE (WPU)

- Ice-ex with monitor (only in combination with DuoControl)
- Heating hot air (with electrical cartridge heater)
- Winter cover for fridge ventialtion outlet
- DuoControl with Crash Sensor ■ Warm water heating
- Package weight 15 kg

WINTER PACKAGE HOT WATER (WPT)

- Ice-ex with monitor (only in combination with DuoControl)
- Winter cover for fridge ventialtion outlet ■ DuoControl with Crash Sensor
- Warm water heating
- Heating hot water in conjunction with recuperator
- Package weight 63 kg

SECURITY PACKAGE (SP)

- Safety-package (Emergeny Brake, Lane Keeping Warning)
- Death corner incl. cross traffic recognition

Package weight 1 kg

COMFORT-PACKAGE (KP)

- Electric and heated exterior mirrors
- Multifunction steering wheel with control element
- Air conditioning cab
- Dash board panel with aluminium decor application
- Skid Plate polished black
- Radiator cowling
- Fog lamp in front spoiler
- Traction+
- Steering wheel and gear shift in leather model
- Aluminium rims 16" black

Package weight 24.5 kg

Pop-up roof

TECHNICAL DATA VEHICLE
Chassis
Total length (cm)
Total width (cm)
Interior width (cm)
Interior roof height max. (cm)
Total height (cm)
Wheelbase
Tyre size
Licensed seat no.
Empty weight (kg)
Weight in drivable condition (with standard equipment) (kg) 1)
Payload standard/maximum load (kg) ²⁾
Maximum permissible total weight (kg)
Trailer load (kg)
Roof thickness (mm)
Sidewall thickness (mm)
Floor thickness (mm)
BED DIMENSIONS/SLEEPING BERTH
Berths ³⁾
Middle
Rear

T 662 G	T 732 G	V 646 G	
Fiat Ducato	Fiat Ducato	Fiat Ducato	
699	755	676	
232	232	222	
218	218	208	
198	198	198	
269	269	269	
4035	4300	3800	
225 / 75 R 16 C	225 / 75 R 16 C	225 / 75 R 16 C	
4	4	4	
2724	2869	2684	
3041	3110	2875	
459	390	625	
3500	3500	3500	
1750	1750	1750	
30	30	30	
30	30	30	
40	40	40	
2 - 5	2 - 5	2 - 5	
-	-	205 x 80 - 55	
2x 196 x 80	191 x 80	2x 193 x 80	
196 - 182 x 208	206 x 80	193 - 144 x 198	
	179 - 206 x 208		
234 x 133	-	234 x 133	

OPTIONAL EQUIPMENT

	ORDER NO.	KG
CHASSIS, LOAD AND ENGINE		
Skid Plate polished black	fehlt	-
Dash board panel with aluminium decor application	12092	-
Air conditioning cab	1310	18
Ducato 3 2,2 ltr. MJT - 3500 kg (103 kw/140 HP)	10670	-
Ducato 3 2,2 ltr. MJT - 3500 kg (118 kw/160 HP)	10671	16.5
Ducato 3 2,2 ltr. MJT - 3500 kg (132 kw/180 HP)	10672	16.5
Ducato 40 2.2 ltr. MJT - 4000 kg (103 kw/140 HP)	10673	40
Ducato 40 2.2 ltr. MJT - 4000 kg (118 kw/160 HP)	10674	56.5
Ducato 40 2.2 ltr. MJT - 4000 kg (130 kw/178 HP)	10675	56.5
9 speed automatic transmission with Eco Pack (not possible with 120 HP)	10736	18
Seat heating driver side and passenger side ⁵⁾	6461	1
Spare wheel holder in rear garage	6277	2
90 ltr. diesel tank	1332	11
Increase in max. permitted mass 4.4 t (just with 160/178 ps possible/depending on the chassis)	9233	-
Increase in max. permitted mass 3,65 t / 4,25 t (depending on the chassis)	1633 / 10769	-
Anti fogging / heatable front-window with cupholder	12103	-
Easy driving (adaptive cruise control 30 km/h + intelligent speed assistant + tiredness recognition)	fehlt	-
Electrical confirmed parking brake	12098	10
Inductive smartphone loading function with cupholder	fehlt	-
Dynamic flashing light	12019	-
CABINE EXTERIOR		
Crank- / fold stakes rear	390	8.5
Frame window with multifunction blinds	7223 / 6245	2
Bicycle holder for 2 bikes	937	10.5
Bicycle holder for 3 bikes	938	11
Bicycle holder for 4 bikes	815	12
Towbar for chassis extension including electric cabel set	273	50
Pop-up roof ^{6) 7)}	6546	120
Winterisolation for pop-up roof ⁸⁾	6431	2
Roof air conditioning (cooling and heating) 7)	7712	33
Preparation for bicycle holder	6579	0.5

T 662 G	T 732 G	V 646 G

	ORDER NO.	KG
CABINE INTERIOR		
Carpet for cockpit chained	936	3
Carpet chained for living space	851	8
Additional cushion for extra bed	339	5
Plain-fitted under-sheet for single beds	8206	3
Storage system inside rear garage	6276	3
Middle seat group converted to bed	1944	10
KITCHEN		
Extractor hood	344	2
Oven above refrigerator (runs on gas)	6617	12
Oven in kitchen unit (runs on gas)	719	12
HEATING		
Underfloorheating in cockpit (heating mats) (in combination with hot-air heating)	9761	2.5
WATER SUPPLY		
Outside shower with mixer tap	6347	3
Hinged window washroom (layout-dependent)	1868	3
GAS/ELECTRICITY SUPPLY		
Battery 95 Ah AGM additionally	1884	27
Gas outside plug socket with gate valve	11496	1
Gas detector	321	1
Exterior socket 230 V / 12 V / TV	7077	1
MULTIMEDIA		
LED TV HD 32" with DVD	9759	11
TV holder for flat screen (to 22")	325	1.5
SAT system Telesat automatic 65 cm ⁷⁾	8079	9
LED TV HD 20" with DVD	1799	4
Double DIN radio with DAB+ without navigationsoftware	11499	3
Double DIN radio with DAB+ with navigationsoftware	11500	3
TV-holder for flat screen (to 32")	12677	-

T 662 G	T 732 G	V 646 G	
		<u>-</u>	
	<u>-</u>		
	-	-	
	Π	П	

■ Standard □ Optional extra - Not possible



BORN FROM A PASSION FOR CARAVANNING

Simply taking off and enjoying the most wonderful moments of the year. With a vehicle from LMC, you can look forward to doing precisely that whenever you want.

At its production site in Sassenberg, Germany, the creative caravan manufacturer builds modern. future-proof and light engineered caravan, motorhome and camper van models with well thought out layout options that meet all requirements, and plenty of features that reflect the engineering skills Germany is famous for. Our highly-qualified staff know exactly what matters. As passionate campers, we make every effort to ensure that our vehicles are so well designed in terms of quality, safety and comfort that they meet our own high standards. To make sure that all you have to worry about is rest and relaxation, they feature clever technology and functional solutions both inside and out. All LMC components are designed with durability and value retention in mind - your investment into an LMC is therefore a sound choice.

WE MAKE IT EASY FOR YOU

Our engineers rely on cleverly designed lightweight furniture and use a well thought out mix of materials and special light engineered components to guarantee that you benefit from a generous user payload.

Across all of our model ranges, we create clear structures and provide transparent information to make it as easy as possible for you to choose the LMC that's right for you.



"When we designed the Cruiser range, we combined comfortable interior design with utmost functionality to make many of the everyday tasks easier for the holidaymakers, which makes their holiday an even more relaxing experience."

BODO DILLER, Brand Manager









QUALITY YOU CAN RELY ON

LMC stands for outstanding quality, reliability and long-lasting value. We use advanced production technologies to be able to guarantee all three. For added security, we give you our unique quality promise: a twelve-year water ingress warranty.*

See our homepage www.lmc-caravan.de for more information, or ask your dealer.

* All LMC modells come with a twelve-year water ingress warranty, provided the vehicle is serviced annually by an official LMC partner (service charges apply). On motorhomes however, the guarantee is only valid up to a maximum total mileage of 120,000 km.

IMPORTANT INFORMATION

All accessory prices are for factory installation. Subsequent installations are subject to additional costs. Any change to the factory settings of your vehicle can lead to impairment of driving or road safety. The accessories recommended by us, and original spare parts have been specially developed for your vehicle. Accessories, fi xtures, converted parts or built-in parts that have not been approved by LMC can cause damage to the vehicle and impair road safety.

Even if there is an expert appraisal for the part at hand, a general operating licence for parts, or type-approval, there is no presumption of the proper condition of the product. Please understand that no liability can be assumed for damages caused by products that have not been approved by LMC, or caused by unauthorised modifications.

The dimensions in roadworthy order (¹) correspond with series design without optional extras. Installation of optional extras increase the dimensions of the motorised caravan in roadworthy condition (1), and the cargo load is reduced correspondingly (footnote 1). Please take the weight of the optional extra into account with regard to the cargo load (2).

Changes to prices, technical data, fi xtures and furnishings, as well those regarding creative aspects, remain reserved. Information about scope of delivery, appearance and services, correspond to the information available at the time of printing. Deviations of +/- 5 % are possible in measurement and weight data (measurements in running order). The cargo load derived there from can vary correspondingly. Our weight information complies with requirements of EU-guideline 661/2009 and VO (EU) 1230/2012.

Depicted decorations are also not part of the scope of delivery. All information corresponds to the current status at the time of printing. We reserve the right to technical modification of the construction and outfitting, deviations to the colour, or mistakes, colour deviations are partially

Some illustrations include optional extras subject to extra cost.

All prices are recommended retail prices in Euros, incl. statutory value added tax ex works LMC.

The validity of all previously published price lists expires with the publication of this price list.

FOOTNOTES

- 1) The indicated number of persons is dependent on weight and axle load. It may be reduced through installation of accessories and optional extras. The indicated number of persons refers to the vehicle weight in series production condition. It represents the maximum permissible number of persons that can have a seat during the drive. Depending on the model, this is only attainable by payload weight. The technically permissible total mass as well as axle loads must not be exceeded.
- 2) This weight includes the driver's weight (75 kg) and following mass of the vehicle with standard equipment according to manufacturer's specifications: Liquids such as fuel and AdBlue (90 %), fresh water (10 I/20 I), gas (1 x 11 kg + approx. 5 kg bottle weight) at 100 %, plus tools, tyre repair set and cable reel, without optional extras. This corresponds to a weight of approx. 191 kg to max. 212 kg.
- 3) 3. Sleeping spot: Accessory "Additional cushion for extra bed": 1 additional sleeping spot (bed construction: Dinette in combination with the driver's seat)
- 5. Sleeping spot: Accessory "Lifting bed above centre seat area": 2 additional sleeping spots
- 4) Eco-pack with 140 PS in combination with automatic transmission is mandatory. Special equipment automatic transmission.
- 5) Only in combination with comfort seat covers. Special equipment: Heated seats.
- 6) With the pop-up roof special equipment, there is no skylight in the washroom. A washroom window is available as an option for floor plan T 662 G and V646 G. Also, there is no skylight and/or roof hood Midi Premium. Usage of the pop-up roof in winter is not recommended.
- 7) With roof elements ensure that there is limited space for the mounting.
- 8) Only in combination with the pop-up roof. Button-on insulating mat in the pop-up roof. Not available in combination with hot water heating.





