






## DISCOVER CARAVANING-LIFESTYLE!

The LMC Sassino is our entry-level model for young couples and families. It is the perfect choice for discovering the freedom of holidaying in a caravan for yourself and your family. With a total of five compact and well thought out layouts, the Sassino offers up to six sleeping berths in single, double or bunk beds. Clever solutions and a well-designed habitation space make the smallest caravan in the LMC product portfolio (total width 2.12 metres) a reliable and familiar home-from-home.

LMC is the down to earth and honest brand you can rely on for holiday happiness. Every day, we make holiday dreams come true with over 65 years of experience and passion, as well as plenty of creativity, at our production site in Sassenberg, Germany. Our entry-level model promises those new to caravanning outstanding camping fun at an affordable price. Welcome inside the LMC Sassino!



## LIGHT, MODERN DESIGN - LOVINGLY FINISHED

Thanks to particularly large windows, the interior is flooded with light and features calm, warm colours and furniture in the welcoming wood finish "Maryland Oak". Everyone will immediately feel at home here. The wide overhead lockers and various compartments underneath the bench and the bed offer plenty of storage space. The generously-sized front dinette in the 460 E model effortlessly converts into a double bed – which creates two additional comfortable berths and ensures that everyone gets a good night's sleep.

Our product designers really put themselves in the shoes of the holidaymakers to ensure that you feel utterly comfortable inside the finished product. To achieve this, we focus on design- and functionality-oriented interiors with plenty of storage space and surfaces that are beautiful as well as practical, as well as many small convenient details that make your holiday easier.





# EQUIPPED WITH EVERYTHING YOU NEED

The Sassino's extensive features are impressive. Even the smallest layout model (390 K) still provides plenty of scope for your own preferences and for adding personal accents. In the 460 E model, the end single beds, arranged lengthwise, effortlessly convert into a double bed as they are based on the rollaway principle. The kitchen and washroom are both located in the centre of the vehicle.

With a raised transverse double bed at the front and an end bunk bed, the family model 470 K easily sleeps four to six people.



# TOTALLY FLEXIBLE, PRACTICAL AND COSY

Together with the dinette, the high-quality cooking area is the Sassino's cosy hub. It is equipped with a three-burner gas hob with electric spark ignition, an integrated sink and a refrigerator – in fact, with everything you need for unhampered cooking enjoyment.

The family layout's clever table solution illustrates that every bit of space is utilised to perfection. The table, positioned next to the transverse double bed, can simply be pushed inside the bed carcass, if necessary. Once you are ready to eat, simply pull the table out, fold down the table leg and serve!



## HOME FOR HOME





### INTERIOR HIGHLIGHTS

- Numerous large windows create a bright atmosphere flooded with daylight.
- Everyone can come along the bunk beds for children have a weight capacity of 80 kg, so even older children can sleep in them comfortably.
- The uniform colour scheme of the overhead lockers in the sleeping area creates a calm and well-balanced ambience.
- Comfortable entertainment enjoyment is guaranteed by the optional TV-readiness ex-factory and the optional flat screen TV bracket.





## IMPRESSIVE FUNCTIONAL FEATURES







## CLEVER SOLUTIONS

- The overhead lockers in the sleeping area offer plenty of additional payload space and room for all of the important holiday accessories.
- 2. The hob is easy to use thanks to the practical electrical spark ignition.
- 3. Charging electrical devices is easy even for the youngest family members thanks to an USB socket integrated in the bunk bed light.

## FOR THOSE **NEW TO CARAVANNING**





EXTERIOR HIGHLIGHTS

- 1. Standard GRP roof offers the highest level of protection against the effects of inclement weather
- 2. Dynamic LMC family design decals

- 3. The exterior's hammered finish provides protection against external factors
- 4. Outstanding safety and comfort thanks to premium chassis

## UPHOLSTERY DECOR

























### 390 K

Total length cm	6:	27
Total width cm	21	2
Sleeping berths	4	-



### 430 D

Total length cm	618
Total width cm	212
Sleeping berths	2 - 3

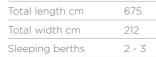


### 450 D

Total length cm	708
Total width cm	212
Sleeping berths	2 - 3




## 460 E





## 470 K

Total length cm	718
Total width cm	212
Sleeping berths	4 - (



#### STANDARD EQUIPMENT AND PACKAGES

#### CHASSIS

- Premium-Chassis
- Stability support
- Diagonal swing axle
- Steel wheels

#### **CABINE EXTERIOR**

- Garage door (layout-dependent)
- Hinged window (kitchen)
- Sidewall hammer finish sheet
- Bottle holder with hydraulic shock absorbers
- Roof hub 400 x 400 mm
- Roof hub 280 x 280 mm (washroom)
- Automotive tail light
- Windows fittet with multifunctional rollos
- Hinged window, rear, 900 x 520 mm (layout-dependent)
- Hinged window, front, 1.589 x 580 mm (layout-dependent)

#### CABINE INTERIOR

- Storage cupboard
- Wall-cupboard flaps softclose
- Towel hook
- Mirror
- Interior walls back in furniture decor
- Bunk bed load 80 kg (layout-dependent)
- Cold foam mattresses in single and double bed
- Winterised wall ventilation
- Hydraulic lift for fixed beds

#### KITCHEN

- Three burner stove with integrated sink
- Drawer with cutlery application
- Fridge 86 ltr. (layout-dependent)
- Fridge 141 ltr. (layout-dependent)
- Sink with glass cover

#### HEATING

■ Heating warm air 3004 s

#### WATER SUPPLY

- Electrical cassette toilet
- Water hygienic silver pearls
- Freshwater tank 12 ltr.
- Washbasin

#### GAS/ELECTRICITY SUPPLY

- Feed-in socket CEE 230 V
- Switcher/Sockets (3 pieces) (layoutdependent)
- 12 V lighting with 400 W transformer
- LED awning lighting
- LED home lighting
- Ceiling light in main seating group
- Bed lighting

#### LONG LIFE TECHNOLOGY

- 12-years-tightness-warranty
- Roof and front / rear section in GRP
- Fibreglass-material under floor
- High-performance insulation core
- Under floor with XPS-foam an PU-struts

#### SHOWER PACKAGE (DUP)

- Shower fitting
- Shower curtain
- Wooden shower inlay
- Shower basin

#### Package weight 6 kg

#### SASSINO PACKAGE (SP1)

- Holding tank 25 ltr. with wheels
- Spare wheel holder in bottle holder
- Anti-sway coupling
- Freshwater tank with filler pipe, 44 ltr.
- Wheel shock absorbers

#### Package weight 16 kg

#### SASSINO PACKAGE (SP2)

- Mosquito net door
- Therme for hot water supply
- Air circulation system 230 V
- Roof window midi heki 700 x 500 mm

#### Package weight 12 kg

#### AUTARCHY PACKAGE HOT-AIR HEATING (APU)

- 12 V ventilation system
- Battery 95 AH AGM
- Accu
- Voltage indicator for battery
- 12 V main switch

Package weight 35.5 kg

Berths Front Middle

Rear

Bunk bed

### TECHNICAL DATA VEHICLE Total length (cm) Exterior length (cm) Interior length (cm) Total width (cm) Interior width (cm) Interior roof height max. (cm) Total height (cm) Empty weight (kg) Weight in drivable condition (with standard equipment) (kg) 1) Payload standard/maximum load (kg) <sup>2)</sup> Maximum permissible total weight (kg) Roof thickness (mm) Sidewall thickness (mm) Floor thickness (mm) Awning size (cm) BED DIMENSIONS/SLEEPING BERTH

390 K	430 D	450 D	460 E	470 K
627	618	708	675	718
500	504	594	554	595
426	430	520	480	521
212	212	212	212	212
198	198	198	198	198
198	198	198	198	198
261	261	261	261	261
882	878	960	880	956
915	910	993	913	989
185	190	207	287	211
1100	1100	1200	1200	1200
30	30	30	30	30
30	30	30	30	30
40	40	40	40	40
905	909	999	959	1000
4 - 5	2 - 3	2 - 3	2 - 3	4 - 6
4-3		-		
100 145 . 115	196 x 148		192 x 92	189 x 152
188 x 145 - 115	-	169 x 95	-	188 x 122
	-	200 x 157	200 - 83 x 195 - 83	-
192 x 71	-	-	-	190 x 60

### OPTIONAL EQUIPMENT

CUACCIC	ORDER NO.	KG
CHASSIS		
Maximum chassis weight 1.200 kg / 1.360 kg Chassis	393	1
Maximum chassis weight 1.360 kg / 1360 kg Chassis	393	6
Maximum chassis weight 1.400 kg / 1.500 kg Chassis	359/1	6
Maximum chassis weight 1.500 kg / 1.500 kg Chassis	136/1	6
Spare wheel with steel rims	831	12
Spare wheel with aluminum rims	839	6
Stability supports incl. big Foots	6348	2
Aluminum rims, single axle	1063/1	1
Anti-skid system	748	4
Tow bar cover	434	4
Mover single axle (only in connection with autarchy package)	946	28
CABINE EXTERIOR		
Sliding window (kitchen)	6406	3
Reinforced roof incl. preparation for air conditioning	6402	3.5
Service hatch 1.000 x 420 mm front right (layout-dependent)	6416	4
Service hatch 1.000 x 420 mm rear left (layout-dependent)	6417	4
Air conditioning	6512	36.5
Service hatch 1.000 x 420 mm rear right (layout-dependent)	6418	4
Service hatch 1.000 x 420 mm front left (layout-dependent)	6415	4
Service hatch 750 x 300 mm front right (layout-dependent)	6420	3
Hinged window washroom (milky glass)	1028	2
Hinged window, rear, 1.589 x 580 mm (layout-dependent)	982/5	4
Hinged window, front, 1.589 x 580 mm (layout-dependent)	982/1	2
CABINE INTERIOR		
Decorative pillows (2 pieces)	10696	1
Triple bunk beds <sup>3)</sup>	200	21
Premium-matress	10318	10
Roll-out-bed	685	6
Plain fitted under-sheet for double beds	8664	4
Plain fitted under-sheet for single beds	8664	3
Plain fitted under-sheet for bunk bed	8664	2
-rain fitted under-sheet for bullk bed	0004	

390 K	430 D	450 D	460 E	470 K
-	-	-	-	
-	-		-	
-			-	
-			-	
-			-	
_	_	_		-
-	_	_		_
_		_	-	
	-	-	-	_
	-	-		_
	-	-	-	
_	-	-		-
			-	
_	-	-		-
П	_	_	-	

21


■ Standard □ Optional extra - Not possible

	ORDER NO.	KG
HEATING		
230 V auxiliary heating	6361	2
WATER SUPPLY		
Freshwater tank 44 ltr.	9240	6
Therme for hot water supply	123	3
Holding tank 25 ltr. with wheels	367	3
GAS/ELECTRICITY SUPPLY		
Exterior socket 230 V / 12 V / TV and gas	611/1	1
Flat-screen TV holder (wall mounted) <sup>4)</sup>	6407	2
Gas detector	10058	0.5
Flat-screen TV ready for 1st TV <sup>5)</sup>	6381	1
USB socket for power rail	9989	0.5
Additional lightning (light rail incl. Spots)	9692	1



390 K	430 D	450 D	460 E	470 K
	П			

■ Standard □ Optional extra - Not possible





## BORN FROM A PASSION FOR CARAVANNING

Simply taking off and enjoying the most wonderful moments of the year. With a vehicle from LMC, you can look forward to doing precisely that whenever you want.

At its production site in Sassenberg, Germany, the creative caravan manufacturer builds modern. future-proof and light engineered caravan, motorhome and camper van models with well thought out layout options that meet all requirements, and plenty of features that reflect the engineering skills Germany is famous for. Our highly-qualified staff know exactly what matters. As passionate campers, we make every effort to ensure that our vehicles are so well designed in terms of quality, safety and comfort that they meet our own high standards. To make sure that all you have to worry about is rest and relaxation, they feature clever technology and functional solutions both inside and out. All LMC components are designed with durability and value retention in mind - your investment into an LMC is therefore a sound choice.

## WE MAKE IT EASY FOR YOU

Our engineers rely on cleverly designed lightweight furniture and use a well thought out mix of materials and special light engineered components to guarantee that you benefit from a generous user payload.

Across all of our model ranges, we create clear structures and provide transparent information to make it as easy as possible for you to choose the LMC that's right for you.



"LMC are genuine innovators. We love coming up with unique and clever solutions, and perfecting them until they are ready for serial production in our models."

PATRICK SCHAAR, Management internal sales









## QUALITY YOU CAN RELY ON

LMC stands for outstanding quality, reliability and long-lasting value.

We use advanced production technologies to be able to guarantee all three. For added security, we give you our unique quality promise: a twelve-year water ingress warranty.\*

See our homepage www.lmc-caravan.de for more information, or ask your dealer.

#### IMPORTANT INFORMATION

All accessory prices are for factory installation. Subsequent installations are subject to additional costs. Any change to the factory settings of your vehicle can lead to impairment of driving or road safety. Accessories recommended by us and original replacement parts have been specially developed for your vehicle and approved by us. Your LMC dealer carries these products; he/she is informed of permissible, technical particulars, and performs the necessary work in a competent manner. Accessories, fi xtures, conversion or assembly parts that have not been approved by LMC can lead to damage to the vehicle or impaired road safety.

Even if there is an expert opinion from a specialist regarding the part, a general operating licence for the part, or a type-approval certificate, this does not presume the proper constitution of the product. Please understand that no liability can be assumed for damages caused by products that have not been approved by LMC, or by unauthorised modifications.

The weight in roadworthy condition (footnote 1) corresponds to the series design without optional extras. Installation of optional extras increase the weight of the caravan in roadworthy condition (footnote 1), and the cargo load is reduced accordingly (footnote 2). Please take the weight of the optional extra into account with regard to the cargo load (footnote 2).

Changes to prices, technical data, fi xtures and furnishings, as well those regarding creative aspects, remain reserved. Information about scope of delivery, appearance and services, correspond to the information available at the time of printing. Deviations of +/- 5 % are possible in measurement and weight data

The cargo load (footnote 2) derived from it can very correspondingly. Our weight information complies with requirements of EC-Directive 661/2009 and Regulation (EU) 1230/2012.

For safe operation of 12 V devices in the caravan while driving, it must be ensured that the towing vehicle has sufficient voltage. With some vehicles it is possible that the vehicle's battery management switches the battery consumption unit off for protection. Obtain information about this from your vehicle manufacturer.

Corresponds to the current status at the time of printing. We reserve the right to technical modifications to the construction and outfitting, deviations to the colour, or mistakes, colour deviations, are partially print or lighting related.

Some illustrations include optional extras subject to extra cost.

All prices are recommended retail prices in euros, incl. statutory value added tax ex works LMC.

The validity of all previously published price lists expires with the publication of this price list. Valid from 01/11/2021.

#### FOOTNOTES

- 1) This weight includes the standard design dimensions according to manufacturer information: Liquid, such as fresh water, gas (aluminium bottles) at 100 % and cable drums, without optional extras. This corresponds to a weight of approx. 33 kg (Sassino).
- 2) The cargo load must not be exceeded by personal equipment and optional extras.
- 3) Exterior storage door on 490 K, 520 K, 520 K, 530 K remains, however no function since the lower bed must not be set up.
- 4) Flatscreen holder ex works mounted (only TV-spot 1).
- 5) Incl. 2x 230 V socket, 1x 12 V-socket, SAT-connection and antennae cable from closet to TV-spot.

<sup>\*</sup> All LMC caravans come with a twelve-year water ingress warranty, provided the vehicle is serviced annually by an official LMC partner (service charges apply).



